
Figure 16 Shortreed Family



Mr. and Mrs. Robert Shortreed and Neil, John and Annie

Figure 17– Presbyterian Church, Lot 31 Con. I NDR (adjacent to Project Area)




Durham Road Presbyterian Church (1878-1889) at left, used as a driving shed by William T. Brown (at right) his son J. A. Brown, at left.

Figure 18 – Wm. Smellie and Family



William Smellie family

Figure 19 – Smellie's Cemetery, Lot 31 Con. I NDR



Smellie's Cemetery, Durham Road, Concession 1, N.D.R.

Figure 20 Portrait of John S. Cameron




Figure 21 – Portrait of John S. Black



John S. Black 1837 - 1931, a native of Scotland, Clerk of Glenelg 1884 - 1921.

Figure 22 – Agricultural Census

NAME OF OCCUPIER.	Concession or Range.	Lot or part of Lot.	NUMBER OF ACRES OF LAND.							Farm- uts or bollars.	FALL WHEAT. SPRING WHE			HEAT	BARLE	EV. RVE.		Peas.		0	ATS.	BUCK V	VHEAT.	Indian	N CORN.	Pota	TOES.	Tes	PRNIPS.
			Total held by each Person or Family,	Under Cultivation.	Under Crops in 1860.	Under Pas- turein 1860	chards or	Under Wood or Wild.	Cash value of Pollars	Cash value of ing Impleme Machinery, D	Acres.	Produce in Bashela,	Acres, Produce	in Bushela.	Acres. Produce	Bushels.	Produde in Bushels.	Acres.	Produce in Bash-la,	Acres.	Produce in Sushels	Acres.	Produce in Sueliele,	cres.	roduce in inshels.	cres.	roduce in Stabels.	leres.	reduce
1	2	3			6	7	8	9	10	- U	12	13	14	15	16	7 1	8 10	20	21	22	23	24	25	26	27	28	29	30	-
James Lawder	1	10								1				7		3 6						7.17		7				7/10	1
Villiam Robertson	0	12	100	1/-1	"	- "		100	410		-			1		3		10									1		1
ndrew Fogarty	4	12	100	25 2		12		14%	800	40			1		2 0	0			1	1	10		. 9			1	185	24	~
	4	in	100	8	8			92	400	7		-	1	00	-	-	11/10	1		1	50					1	100	*	
homas In blocklin	5	11	50	6	5/2	1/2	7	114	250		-	-	91 10	10	-	1	1	10	139	1	20		-			1	60	12	1
John Fallaise	5	11	50		4			46	250	1-25	-		50	50	-  -	1 -		114			-					1	150		1
micheal O Nice	4	10	100	48	36	12	Sec. 1. 18	32	800	15	-	4.		100	1	1		1	16	>	100		5			2	100	6	
Vellam Brunett	5	10	100	15	12	3		85	300	10	-in-		81	100	1.					2	50					1	in	1	1
alter Blackivell	5	9	100	1/2	11	6		83	260	20		-41	6,	150	1.	4		23	1	2	60	-		/ 3		1	100	2	1
thick & Niel	5	10	100	18	8	1		82	400		1	25	8 0	10			1									3			
eter O suil	5	14	100	10	10	1.		90	400		-			-					1						1	-			
trick Leveany	4	9	100	25	15	10		75	260	6.	-	36	10 1	150			160	-5		2	70	- 1	- 1		0	,	150	2	6
Potent Jordon	5	1	100	10	10		market.	90	300				5.	30	1	1				2	50								4
	5.4.	6.6.	200	28	21	5	i i	1/2	400	60			10 1	100	-1			2	20		140			3				2	
Lugh me Val	4	y	100	10	10			20	240	40		- 1	5.	00	7 1		100	1	15	-	50			. 4		200	30		
ames me Gilvery	3	11.12	100	14	14	.,		86	400	12		5,1	10.		2 1	0			8		50					1			1
the weaton	2	11.12	100	29	19	10		71	500	100		2.30	12 1	1	12			-			100	-		=			100		
John me Fadgen	2	13.14	100	20		10		80	600	22			8 6		-					1000	20	- 1		-				/	2
aledon Beaton			150		192			1	750	1		201	12 /	1.0	11						Acres 1	-	-				100	-	
Eles : me ashur	-	17	50	22		_			150	1			1 2	1 2	13			×	9	1	60		1	0		0.50	- Sec. 197		10
tomes mo Cilvery	100	17.10		22%		4	7	1	500	1.								- 1	-	77			-	-				1/2	6
Dougald the Gilvery		19	50			6		//	1	10			12 .	5-1					12	1000	80		- 1			12	100	-	
the me Donald		-		332	0.33255		7	W 2337 7	400	20	1	-			12	0	4	/	15	2	50	- 1	270			2	200	1	1
Lyah armstrong	- 9395 1	2621				10	-	1 2	100	100		1.00	11.		-	-	-			4	60	- 4	-50			In	100	1 .	10
	2	21	50	252	1000000	12		The state of the s	400	80	1	1	11.					/	10			- 1				1.	200	n.	4
John Cameron		22,23		36	-	13	3-1-	1	100	134	-	4	15-2	200	4	1		. 6	40				11		180	16	60		
for Graham	1	22,23		38	21	15		62	700	40	1		12 1	50	11	5		1	50	5	100	-14	1					1	3.
ingen Beaton .	50%	24,25	3 200	46	20	26	Lynn .	154	1000	86		-	12/	50				4	30	2	30				21				1
John Me Sellan.	2	26	00	92	7/2	2	100	40x	250	10		4	5.	60						/	20					S	150		
James the athur	3	26,2	100	35%	25x	10		64×	500	25			16 3	250			100	3	10		100		1 7	4.		14		-	*
les Beatons	0	28	50	19:	14%	5	14.25	30x	250	5.			8	60				1	4		100	- 1				-1	- 13		_
Lugh In Sellan	2	24	50	132	yx	6		36x	250	12.00			. 4	40				1	1	100	20					181	52.	8000	
Suncan mo Intyre	2	38	50	30		6		20	300	10				100				J	40	1.5					-		3.6	12 .	3.0
Inger Me Mullen	2	29	50	242	142	10		254		22				100		-8		100	10	1		7			-67	- 1	100	12	1
how he mullen	2000	30	100	20		10		80	300	1		(-1	6					1	10	100		-3	-19				50	- 1	
Junelock no mullen	2	21	100	21		8		79	250	700					179	1	17	1	10.0	400	40	1	-	-		1			15
Un Harrey	5				1	1		85	200	1774			7.	10	-	7	1	77		2	40			-	-	2	ino.	2.	4.
how Thibaudeau	0	26.27.2	300	44	17	30		250	100	25			0	,.		1-	1-1-		- 0			- 1	-	-		-			
les martin	1	16	100	15		J	71 X	85		1	10	35	8	-	-	3	1000	TOT.	44	2				-		2.	200	5-	12
		100	1	,,,	12	2	1000	00	250	7	+ - 1		8	50	84.	47	1	5 5	200	2	30					1	150	1.	20